الرئيس التنفيذي للمجموعة **Group Chief Executive Officer**

Date: 9 February 2023

10 / 10 / 055 / 2023 Ref.

To: Chief Executive Officer

Boursa Kuwait

Peace, Mercy and Blessings of Allah be upon you,

Subject: Disclosure of Material Information KFH: Analysts Conference Presentation Q (4/2022)

In reference to the above, and in line with Kuwait Finance House (KFH) compliance with Boursa Kuwait Role Book Article (7-8-1/3) regarding the Listed Companies Obligations (Analysts Conference), KFH would like to report the following:

- KFH has conducted the Analysts Conference for Q (4/2022) through live broadcasting on internet (Live Webcast) at 12 p.m. on Thursday 9 February 2023.
- There was no other material information had been discussed during the conference.
- KFH will disclose the Conference Meeting within (3) working after conference.

Attached is the Investors Presentation Q (4/2022) for your reference. A copy of the same has been submitted to CMA and Bahrain Bourse.

ىت التمويل الكويي **Kuwait Finance House**

9 فــــرايــر 2023

2023 / 055 / 10 / 10 الإشارة:

المحترم السيد/ الرئيس التنفيذي بورصة الكويت

السلام عليكم ورحمة الله وبركاته،

الموضوع: الإفصاح عن المعلومات الجوهرية بيتك: العرض التقديمي لمؤتمر المحللين الربع (2022/4)

بالإشارة إلى الموضوع أعلاه، وحرصاً من بنت التمويل الكويتي "بنتك" على الإلتزام بالمادة رقم (7-8-3/1) من كتاب قواعد البورصة بشأن التزامات الشركات المدرجة (الإفصاح عن مؤتمر المحللين)، يفيد ببتك بما يلى:

- عقد بيتك مؤتمر المحللين للربع (2022/4) عن طريق بث مباشر على شبكة الإنترنت وذلك في تمام الساعة 12 ظهريوم الخميس المو افق 9 فبر اير 2023.
 - لم يتم تداول أي معلومات جوهرية أخرى خلال المؤتمر.
- سوف يقوم بيتك بالإفصاح لاحقاً عن محضر المؤتمر خلال (3) أيام عمل من تاريخ المؤتمر.

مرفق العرض التقديمي للمستثمرين للربع (2022/4)، هذا وقد تم تزويد كلاً من السادة / هيئة أسواق المال والسادة / بورصة البحرين ىنسخة منه.

Best Regards,

E: corp@kfh.com | www.kfh.com

Abdulwahab Issa Al-Rushood

Acting Group Chief Executive Officer-

وتفضلوا بقبول فائق الإحترام،

عبد الوهاب عيسى الرشود الرئيس التنفيذي للمجموعة بالتكليف



بيت التعويل الكويتي **Kuwait Finance House**

رأس المال المصدر والمدفوع ١,٣٤٢,٢٢٣,٣٢٤ . .ك

البريد الإلكتروني: www.kfh.com | corp@kfh.com

9 February 2023

Kuwait Finance House (KFH)

Appendix (10)

Disclosure of Material Information Form

KFH: Analysts Conference Presentation Q (4/2022)

9 فبر اير 2023

بيت التمويل الكويتي (بيتك)

ملحق رقم (10)

نموذج الإفصاح عن المعلومات الجوهرية

بيتك: العرض التقديمي لمؤتمر المحللين الربع (2022/4)

Disclosure of Material Information

الإفصاح عن المعلومات الجوهرية

Date	Listed Company
9 February 2023	Kuwait Finance House (KFH)

اسم الشركة المدرجة	التاريخ
بيت التمويل الكويتي "بيتك"	9 فبر اير 2023

Disclosure Title

عنوان الإفصاح

KFH: Analysts Conference Presentation Q (4/2022)

بيتك: العرض التقديمي لمؤتمر المحللين الربع (2022/4)

Material Information

المعلومة الجوهرية

- KFH has conducted the Analysts Conference for Q (4/2022) through live broadcasting on internet (Live Webcast) at 12 p.m. on Thursday 9 February 2023.
- عقد بيتك مؤتمر المحللين للربع (2022/4) عن طريق بث مباشر على
 شبكة الإنترنت وذلك في تمام الساعة 12 ظهريوم الخميس المو افق
 9 فبر اير 2023.
- There was no other material information had been discussed during the conference.
- لم يتم تداول أي معلومات جوهرية أخرى خلال المؤتمر.
- KFH will disclose the Conference Minutes of Meeting within (3) working days after the conference.
- سوف يقوم بيتك بالإفصاح لاحقاً عن محضر المؤتمر خلال
 (3) أيام عمل من تاريخ المؤتمر.

Effect of the Material Information on the Company's Financial Position

أثر المعلومة الجوهرية على المركز المالي للشركة

Currently, there is no effect on KFH's financial position.

• لا يوجد أثر في الوقت الحالي على المركز المالي لينتك.

Significant Effect on the financial position shall be mentioned if the material information can measure that effect, excluding the financial effect resulting from tenders or similar contracts.

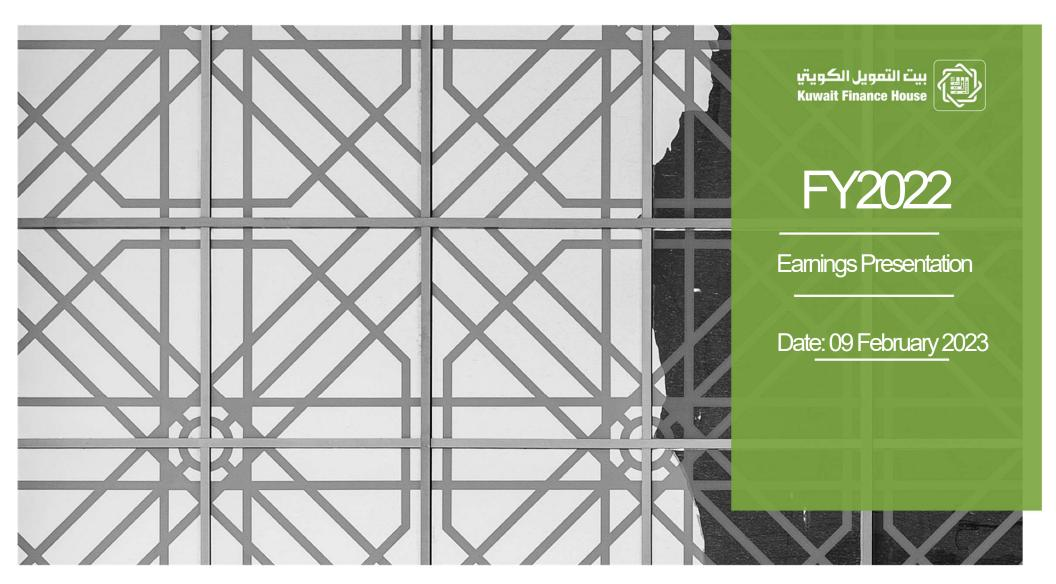
يتم ذكر الأثر على المركز المالي في حال كانت المعلومة الجوهرية قابلة لقياس ذلك الأثر، ويستثنى الأثر المالى الناتج عن المناقصات والممارسات وما يشبهها من عقود.

If a Listed Company, which is a member of a Group, disclosed some material information related to it and has Significant Effect on other listed companies' which are members of the same Group, the other companies' disclosure obligations are limited to disclosing the information and the financial effect occurring to that company itself.

إذا قامت شركة مدرجة من ضمن مجموعة بالإفصاح عن معلومة جوهرية تخصها ولها انعكاس مؤثر على باقي الشركات المدرجة من ضمن المجموعة، فإن واجب الإفصاح على باقي الشركات المدرجة ذات العلاقة يقتصر على ذكر المعلومة والأثر المالي المترتب على تلك الشركة بعينا.









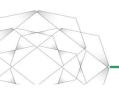
Disclaimer

IMPORTANT NOTICE

• This presentation has been prepared by Kuwait Finance House and is subject to the applicable laws and regulations in the State of Kuwait. It is for information purposes only and it shall not be reproduced or redistributed to any other person without obtaining Kuwait Finance House's prior written consent. It does not and shall not constitute either an offer to purchase or buy or a solicitation to purchase or buy or an offer to sell or exchange or a solicitation to sell or exchange any securities of Kuwait Finance House. Neither this presentation nor anything contained herein shall form the basis of any contract, commitment or advice whatsoever. This Presentation must be read in conjunction with all other publicly available information. To the maximum extent permitted by law, Kuwait Finance House and its directors, employees, agents ,consultants, affiliates and subsidiaries expressly exclude all liability and responsibility for any loss or damage arising from the use of, or reliance on, the information contained in this presentation or the website whether or not caused by any negligent act or omission. Neither Kuwait Finance House nor any of its directors, employees, agents, consultants, affiliates, or subsidiaries warrant or represent the correctness, accurateness or completeness of the information provided herein. This document is not to be relied upon in any manner as legal, tax or investment advice. Each recipient hereof shall be responsible for conducting its own investigation and analysis of the information contained herein and shall familiarize and acquaint itself with, and adhere to, the applicable local legislations. Except where otherwise expressly indicated herein, this presentation contains time-sensitive information which is based on currently available information to Kuwait Finance House as of the date stated or, if no date is stated, as of the date of this preparation and accordingly does not guarantee specific future results, performances or achievements. The information and the opinions contain

FORWARD-LOOKING STATEMENTS

• All statements included or incorporated by reference in this presentation, other than statements or characterizations of historical fact, are forward-looking statements. Such forward-looking statements are based on Kuwait Finance House's current expectations, predictions and estimates and are not guarantees of future performance, achievements or results. Forward-looking statements are subject to and involve risks and uncertainties and actual results, performance or achievements of Kuwait Finance House may differ materially or adversely from those expressed or implied in the forward-looking statements as a result of various factors. In addition, even if Kuwait Finance House's results of operations, financial condition and the development of the industry in which it operates are consistent with forward-looking statements contained herein, those results or developments may not be indicative of results or developments in subsequent periods. Kuwait Finance House does not undertake to update any forward-looking statements made herein. Past results are not indicative of future performance.

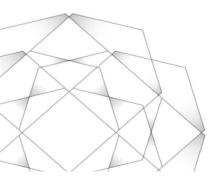




Contents

1	Kuwait's	Operating	Environment

- 2 Overview of KFH
- 3 KFH Strategy
- 4 FY22 Financial Highlights
- 5 Appendix



Kuwait's Economic Highlights

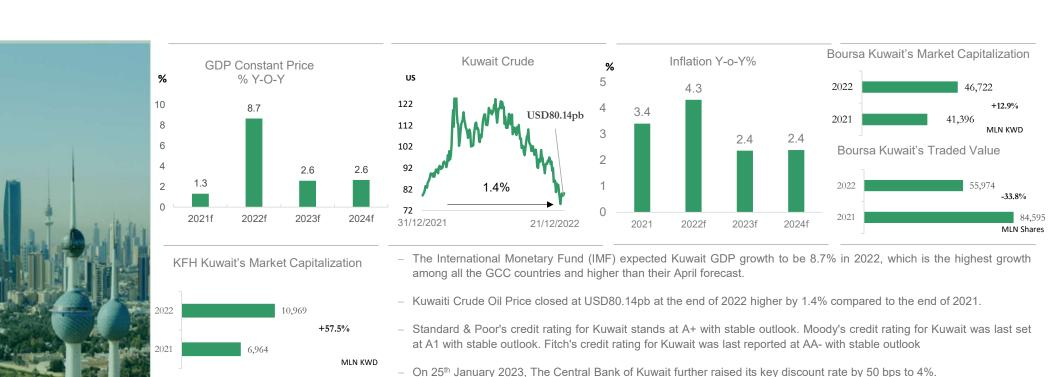
KFH Kuwait's Traded Value

1,593.7

3,352.2

+110.3%

MLN Shares



Boursa Kuwait Market Capitalization rose by 12.9% to reach KWD46.7bln, while the market capitalization of KFH notably

Boursa Kuwait traded volume declined by 33.8% to reach 55.9bln shares, while the traded volume of KFH increased by

Source: Boursa Kuwait, KPC,IMF, KFH

increased by 57.5% to reach KWD11bln at the end of 2022 compared to the end of 2021.

110.3% to reach 3.4bln shares at the end of 2022 compared to the end of 2021.

Overview of KFH's Awards & Ratings

Kuwait

Regional

Global



FitchRatings

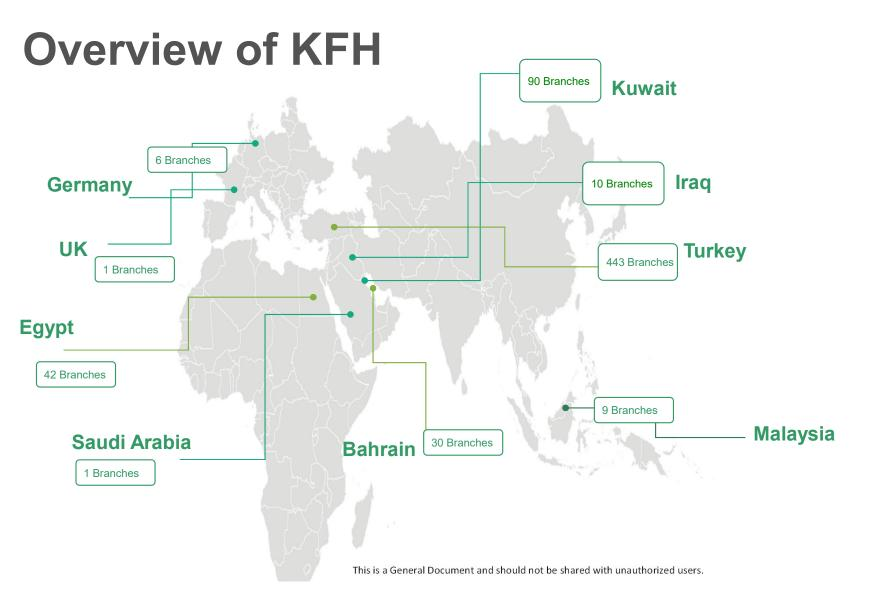
Long-Term Issuer Default Rating A Short-Term Issuer Default Rating F1

STABLE Outlook

30 January 2023

Moody's

LT FC Bank Deposits Rating A2
ST FC Bank Deposits Rating P-1
STABLE Outlook
08 August 2022





KFH Strengths

Robust Financial Performance	Leading Islamic Financial Institution	Strong Government Sponsorship	Professional Management Team	Strategic Distribution Channels	Effective Risk Management Framework
A consistent track record of profitability & dividend payment	Second largest Islamic Financial Institution globally in terms of asset base	48% ownership by various Kuwaiti Government authorities	Well-rounded human capital through meritocratic management structure	Diversified international operations	KFH continuously develops its risk management framework in light of development in the
Solid funding and liquidity profile	Operating history of more than 40 years	KFH operates mainly in Kuwait where the economy benefits	Significant improvement in the Management team for the diversified	Presence in 9 countries giving access to Europe, Middle East and	business, banking and market regulations
Consistently low NPF rates	Strong retail franchise	from high level of economic strength	international operation Strong and stable Board	Asian markets Extensive	Disciplined & risk adjusted approach to capital allocation
Improved cost to income ratio Solid profit margins	Pioneer of Islamic products in Kuwait	Systemic important bank in Kuwait Large retail deposit and global flagship Islamic bank	of Directors, collectively bringing more than two hundred and fifty years of professional experience	accessibility option with a wide network of 631 branches and over 2,100 ATMs	Large and diversified portfolio
and improved efficiency					Reduced non-core assets

KFH Strategy

KFH's main focus is on core banking business activities

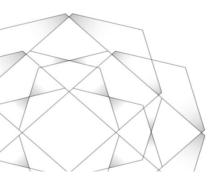




Contents

rawaito operating Environment	1	Kuwait's	Operating	Environment
-------------------------------	---	----------	-----------	-------------

- 2 Overview of KFH
- 3 KFH Strategy
- 4 FY2022 Financial Results
- 5 Appendix



FY-22 Financial Highlights

Net Profit for Shareholders

KD 357.7 m

47.0%

Net Financing Income

KD 800.5 m

36.7%

Net Operating Income

KD 723.3 m

43.8%

Cost to Income Ratio

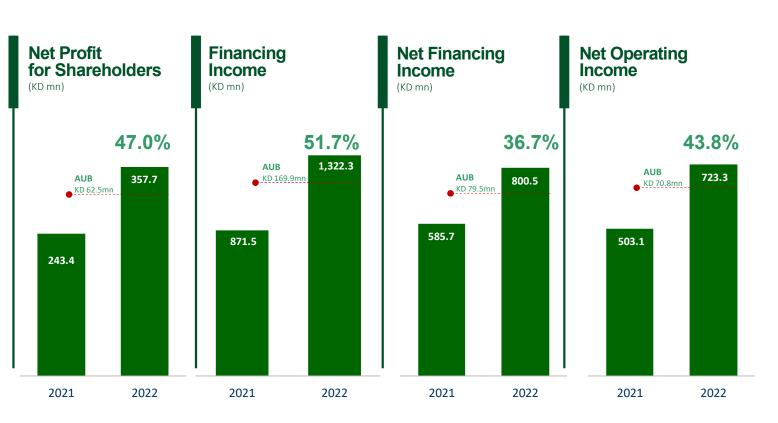
32.55%

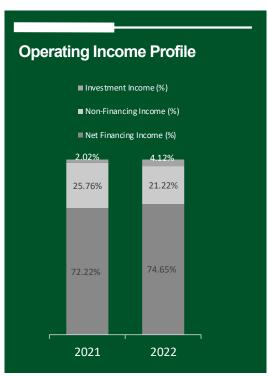
(FY-21: 37.97%)

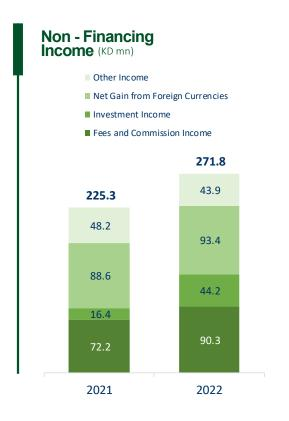
EPS (fils)

33.58

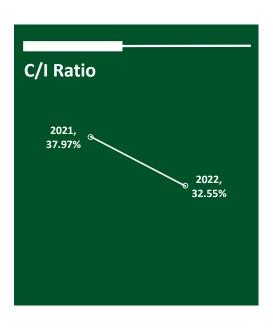
(FY-21 : 25.99fils)

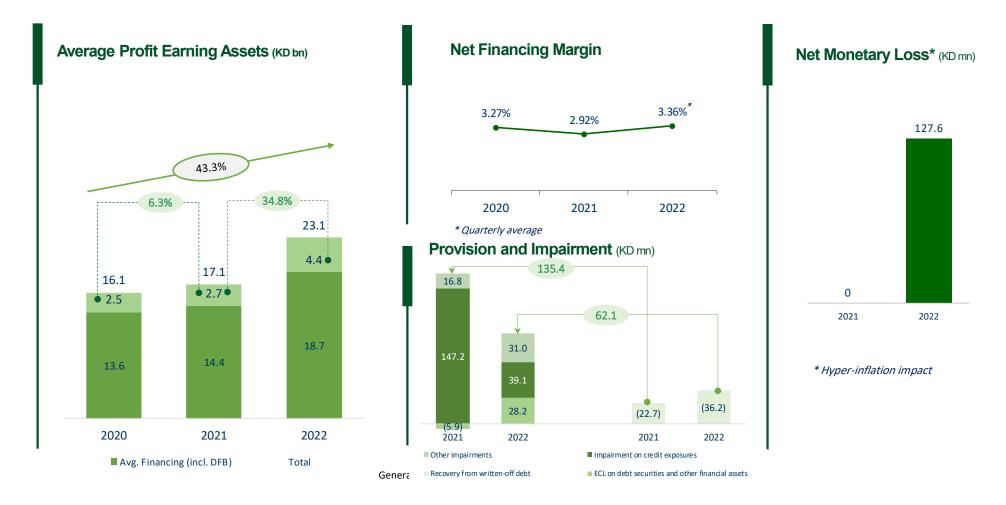


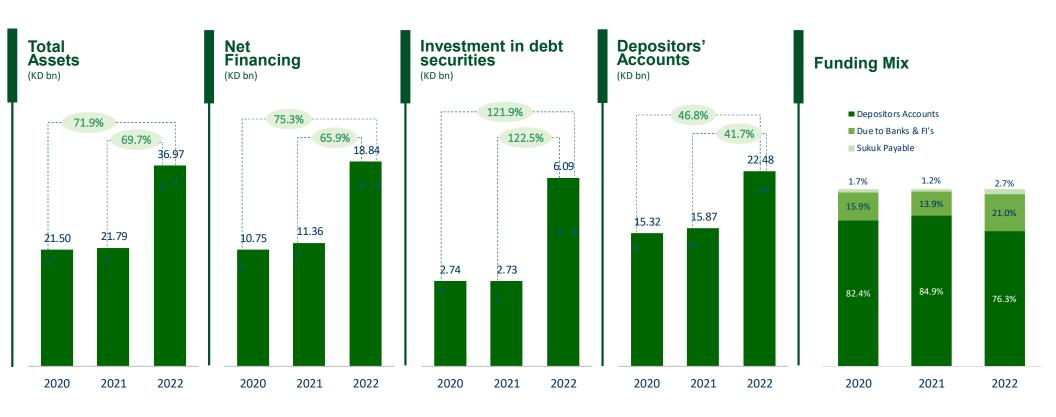




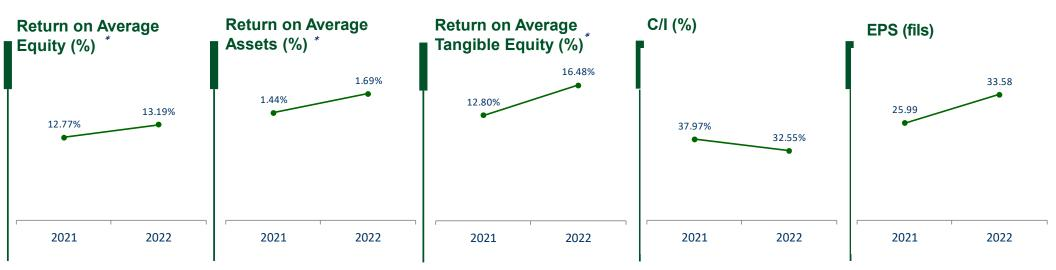










FY-22 Key Financial Ratios



^{*} Based on monthly averages for 2022





Consolidated Financial Statements FY-22 Vs. FY-21

Consolidated Statement of Financial Position (KD million)	Dec-22	Dec-21
Cash and balances with banks and financial institutions	3,156	2,325
Due from Banks	3,870	3,350
Financing receivables	18,840	11,355
Investments in debt securities	6,085	2,735
Trading properties	95	96
Investments	247	219
Investment in associates and joint ventures	520	492
Investment properties	384	325
Other assets	976	654
Goodwill and Intangible assets	2,463	32
Property and equipment	335	204
TOTAL ASSETS	36,969	21,788
Due to banks and financial institutions	6,181	2,595
Sukuk payables and term financing	784	217
Depositors' accounts	22,483	15,867
Other liabilities	1,235	803
TOTAL LIABILITIES	30,683	19,481
Share capital	1,342	844
Share premium	3,612	720
Treasury shares	(42)	(28)
Reserves	446	395
TOTAL EQUITY ATTRIBUTABLE TO THE SHAREHODERS OF THE BANK	5,358	1,932
Perpetual Tier 1 Capital Securities and Sukuks	502	227
Non-controlling interests	427	149
TOTAL EQUITY	6,286	2,307
TOTAL LIABILITIES AND EQUITY	36,969	21,788

Dec-22	Dec-21
1,322	871
522	286
801	586
44	16
90	72
93	89
44	48
272	225
1,072	811
209	184
95	82
45	42
349	308
723	503
62	135
128	0
534	368
99	58
77	67
358	243
	1,322 522 801 44 90 93 44 272 1,072 209 95 45 349 723 62 128 534 99 77

Consolidated Statement of Financial Position 2018 - 2022

Consolidated Statement of Financial Position (KD million)	2018	2019	2020	2021	2022
Cash and balances with banks and financial institutions	1,381	1,910	2,491	2,325	3,156
Due from Banks	3,444	3,646	3,365	3,350	3,870
Financing receivables	9,190	9,474	10,748	11,355	18,840
Investments in debt securities	1,563	2,292	2,742	2,735	6,085
Trading properties	148	108	102	96	95
Investments	285	195	192	219	247
Investment in associates and joint ventures	499	504	521	492	520
Investment properties	490	455	351	325	384
Other assets	544	547	728	654	976
Goodwill and Intangible assets	31	31	32	32	2,463
Property and equipment	195	229	230	204	335
TOTAL ASSETS	17,770	19,391	21,502	21,788	36,969
Due to banks and financial institutions	2,689	2,427	2,954	2,595	6,181
Sukuk payables and term financing	499	320	315	217	784
Depositors' accounts	11,780	13,553	15,317	15,867	22,483
Other liabilities	728	848	814	803	1,235
TOTAL LIABILITIES	15,696	17,147	19,401	19,481	30,683
Share capital	634	698	767	844	1,342
Share premium	720	720	720	720	3,612
Treasuryshares	(44)	(36)	(28)	(28)	(42)
Reserves	584	679	476	395	446
TOTAL EQUITY ATTRIBUTABLE TO THE SHAREHOLDERS OF THE BANK	1,894	2,060	1,936	1,932	5,358
Perpetual Tier 1 Capital Securities and Sukuks	0	0	0	227	502
Non-controlling interests	180	183	165	149	427
TOTAL EQUITY	2,074	2,243	2,101	2,307	6,286
TOTAL LIABILITIES AND EQUITY	17,770	19,391	21,502	21,788	36,969

inis is a General Document and Snould not be Snared with unauthorized users.

Consolidated Statement of Income 2018 - 2022

Consolidated Statement of Income (KD million)	2018	2019	2020	2021	2022
Financing income	862	932	893	871	1,322
Financing cost and distribution to depositors	335	401	279	286	522
Net finance income	527	530	614	586	801
Investment income	63	130	-6	16	44
Fees and commission income	87	79	73	72	90
Net gain from foreign currencies	30	34	70	89	93
Other income	39	41	45	48	44
Non-Financing Income	219	284	182	225	272
Total operating income	746	814	796	811	1,072
Staff costs	178	182	172	184	209
General and administrative expenses	81	79	81	82	95
Depreciation and amortisation	33	43	43	42	45
Total Expenses	292	304	296	308	349
Net Operating Income	454	510	500	503	723
Provisions and impairment	163	197	284	135	62
Net Monetary Loss	0	0	0	0	128
Profit Before Tax and Zakat	291	313	216	368	534
Taxation and Proposed Directors' fees	27	51	31	58	99
Non-controlling interests	36	11	36	67	77
Profit Attributable to Shareholders of the Bank	227	251	149	243	358

This is a General Document and should not be shared with unauthorized users.

