الرئيس التنفيذي للمجموعة Group Chief Executive Officer

Date: 5 November 2020 Ref: 10 / 10 / 405 / 2020

To: Chief Executive Officer

Boursa Kuwait

Peace, Mercy and Blessings of Allah be upon you,

Subject: Disclosure of Material Information

KFH: Analysts Conference Presentation
Q 3 / 2020

In reference to the above, and in line with Kuwait Finance House 'KFH' interest in adhering to Boursa Kuwait Role Book Article (7-8-1/3) regarding the Listed Companies Obligations (Analysts Conference), KFH would like to report the following:

- KFH has conducted the Analysts Conference for Q 3 / 2020 through live broadcasting on internet (Live Webcast) at 2 p.m. on Thursday 5 November 2020. There was no other material information had been discussed during the conference.
- KFH will disclose the Conference Minutes of Meeting within 3 working days after the conference.
- Attached is the Investors Presentation Q 3 / 2020 for your reference. A copy of the same has been submitted to Capital Markets Authority.

بيت التمويل الكويتي Kuwait Finance House

> تاريخ: 5 نــوفــمـبــر 2020 م (شارة: 10 / 10 / **405** / 2020

السيد/ الرئيس التنفيذي بورصة الكويت السلام عليكم ورحمة الله وبركاته،

الموضوع: الإفصاح عن المعلومات الجوهرية بيتك: العرض التقديمي لمؤتمر المحللين الربع الثالث 2020

بالإشارة إلى الموضوع أعلاه، وحرصاً من بيت التمويل الكويتي "بيتك" على الإلتزام بمتطلبات المادة (7-8-3/1) من كتاب قواعد البورصة بشأن إلتزامات الشركات المدرجة (الإفصاح عن مؤتمر المحللين)، نود الإفادة بما يلى:

- عقد بيتك مؤتمر المحللين للربع الثالث 2020 عن طريق بث مباشر على شبكة الإنترنت وذلك في تمام الساعة 2 من بعد ظهر يوم الخميس الموافق 5 نوفمبر 2020. علماً بأنه لم يتم تداول أي معلومات جوهرية أخرى خلال المؤتمر.
- سوف يقوم بيتك بالإفصاح لاحقاً عن محضر المؤتمر خلال
 3 أيام عمل من تاريخ المؤتمر.
- مرفق العرض التقديمي للمستثمرين للربع الثالث 2020، هذا
 وتم تزويد السادة / هيئة أسواق المال نسخة منه.


Best Regards,
Abdulwahab Issa Al-Rushood
Acting Group Chief Executive Officer

KUWAIT FINANCE HOUSE, KSCP | State of Kuwait Headquarters

Trade Registration No 26066 | Paid Up Capital KD 697,648,920/200

وتفضلوا بقبول فائق الإحترام، عبد الوهاب عيسى الرشود الرئيس التنفيذي للمجموعة بالتكليف

بيت التعويل الكويتيا Kuwait Finance House





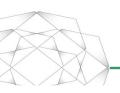
Disclaimer

IMPORTANT NOTICE

• This presentation has been prepared by Kuwait Finance House and is subject to the applicable laws and regulations in the State of Kuwait. It is for information purposes only and it shall not be reproduced or redistributed to any other person without obtaining Kuwait Finance House's prior written consent. It does not and shall not constitute either an offer to purchase or buy or a solicitation to purchase or buy or an offer to sell or exchange or a solicitation to sell or exchange any securities of Kuwait Finance House. Neither this presentation nor anything contained herein shall form the basis of any contract, commitment or advice whatsoever. This Presentation must be read in conjunction with all other publicly available information. To the maximum extent permitted by law, Kuwait Finance House and its directors, employees, agents, consultants, affiliates and subsidiaries expressly exclude all liability and responsibility for any loss or damage arising from the use of, or reliance on, the information contained in this presentation or the website whether or not caused by any negligent act or omission. Neither Kuwait Finance House nor any of its directors, employees, agents, consultants, affiliates, or subsidiaries warrant or represent the correctness, accurateness or completeness of the information provided herein. This document is not to be relied upon in any manner as legal, tax or investment advice. Each recipient hereof shall be responsible for conducting its own investigation and analysis of the information contained herein and shall familiarize and acquaint itself with, and adhere to, the applicable local legislations. Except where otherwise expressly indicated herein, this presentation contains time-sensitive information which is based on currently available information to Kuwait Finance House as of the date stated or, if no date is stated, as of the date of this preparation and accordingly does not guarantee specific future results, performances or achievements. The information and the opinions contain

FORWARD-LOOKING STATEMENTS

• All statements included or incorporated by reference in this presentation, other than statements or characterizations of historical fact, are forward-looking statements. Such forward-looking statements are based on Kuwait Finance House's current expectations, predictions and estimates and are not guarantees of future performance, achievements or results. Forward-looking statements are subject to and involve risks and uncertainties and actual results, performance or achievements of Kuwait Finance House may differ materially or adversely from those expressed or implied in the forward-looking statements as a result of various factors. In addition, even if Kuwait Finance House's results of operations, financial condition and the development of the industry in which it operates are consistent with forward-looking statements contained herein, those results or developments may not be indicative of results or developments in subsequent periods. Kuwait Finance House does not undertake to update any forward-looking statements made herein. Past results are not indicative of future performance.

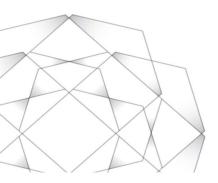




Contents

1	Kuwait's Operatir	ng Environment
---	-------------------	----------------

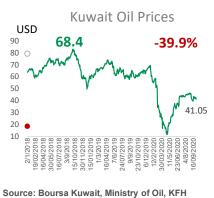
- Overview of KFH
- 3 KFH Strategy
- 4 9M2020 Financial Results
- ⁵ Appendix

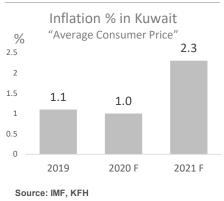


Economic Highlights



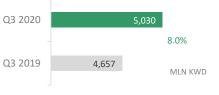








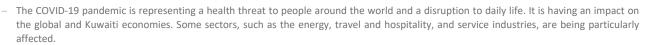




-1.1%

MLN Shares

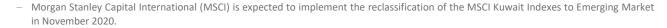
590











Source: Boursa Kuwait, KFH

KFH Trade Volume

Q3 2020

Q3 2019

This is a General Document and should not be shared with unauthorized users.

Overview of KFH's Awards & Ratings

Kuwait

Regional

Global



FitchRatings

Long-Term Issuer Default Rating A+

Short-Term Issuer Default Rating F1
Viability Rating bb+
STABLE Outlook

As of First of September 2020

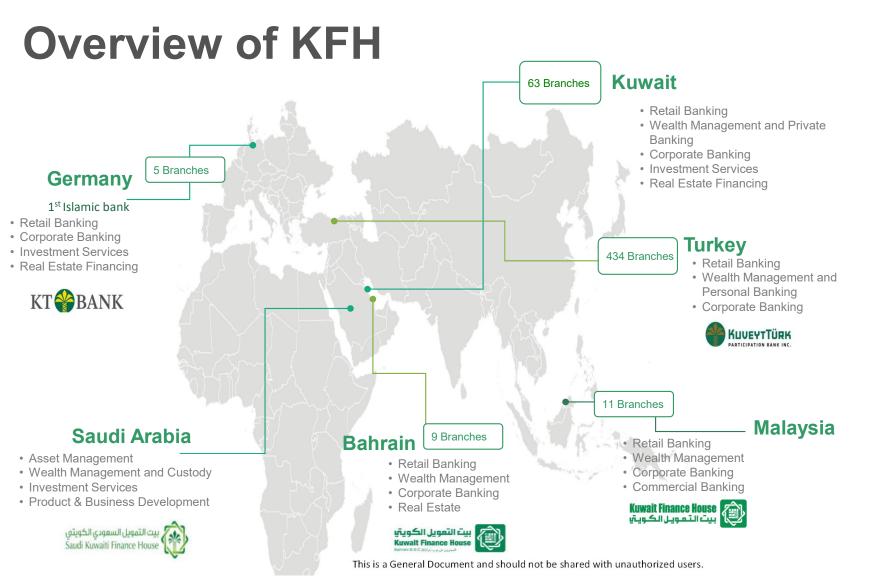
Moody's

LT FC Bank Deposits Rating A2

ST FC Bank Deposits Rating P-1
Baseline Credit Assessment baa3
STABLE Outlook

As of 24 September 2020

This is a General Document and should not be shared with unauthorized users.





KFH Strengths

Robust Financial Performance	Leading Islamic Financial Institution	Strong Government Sponsorship	Professional Management Team	Strategic Distribution Channels	Effective Risk Management Framework
A consistent track record of profitability & dividend payment	Second largest Islamic Financial Institution globally in terms of asset base	48% ownership by various Kuwaiti Government authorities	Well-rounded human capital through meritocratic management structure	Diversified international operations	KFH continuously develops its risk management framework in light of development in the
Solid funding and liquidity profile	Operating history of more than 40 years	KFH operates mainly in Kuwait where the economy benefits from high level of	Significant improvement in the Management team for the diversified international operation	Presence in 6 countries giving access to Europe, Middle East and Asian markets	business, banking and market regulations
Consistently low NPF rates	Strong retail franchise	economic strength	Strong and stable Board	Extensive	Disciplined & risk adjusted approach to capital allocation
Improved cost to income ratio	Pioneer of Islamic products in Kuwait	Systemic important bank in Kuwait Large retail deposit and global flagship Islamic bank	of Directors, collectively bringing more than two hundred and fifty years of professional experience	accessibility option with a wide network of 522 branches and over 1,535 ATMs	Large and diversified portfolio
Solid profit margins and improved efficiency					Reduced non-core assets

KFH Strategy

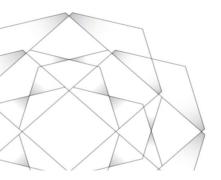
KFH's main focus is on core banking business activities. KFH's strategy is based on four main pillars





Contents

- 1 Kuwait's Operating Environment
- Overview of KFH
- 3 KFH Strategy
- 4 9M2020 Financial Results
- ⁵ Appendix



9M20 Financial Highlights

Net Profit for Shareholders

KD 101.2 m

(46.9)%

Net Financing Income

KD 450.5 m

+13.9%

Net Operating Income

KD 401.8 m

+2.2%

Cost to Income Ratio

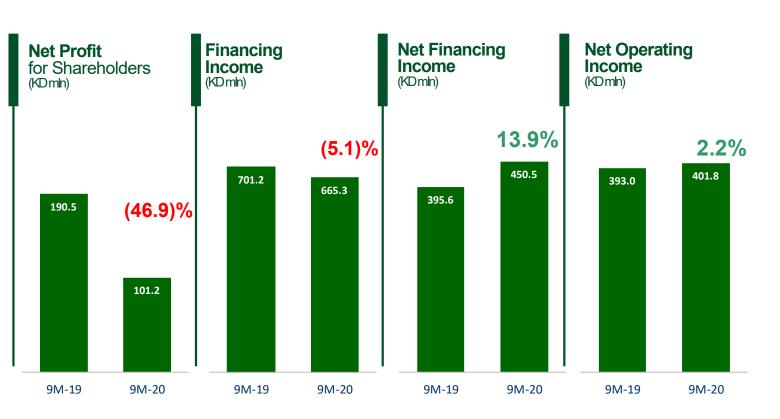
35.48%

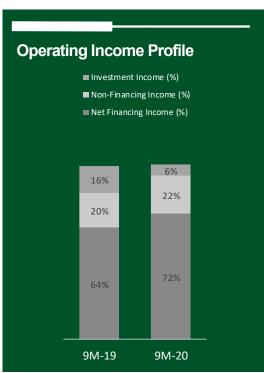
Improved by 63bps

EPS (fils)

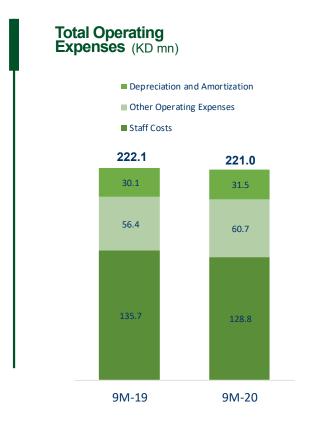
13.31

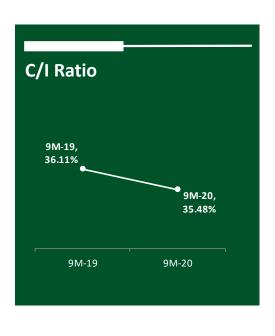
(9M19: 25.15fils)

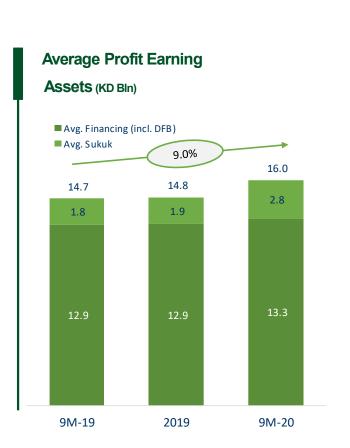


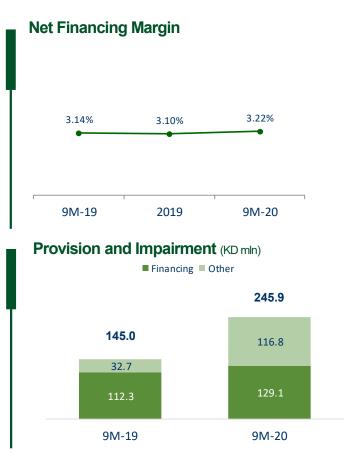


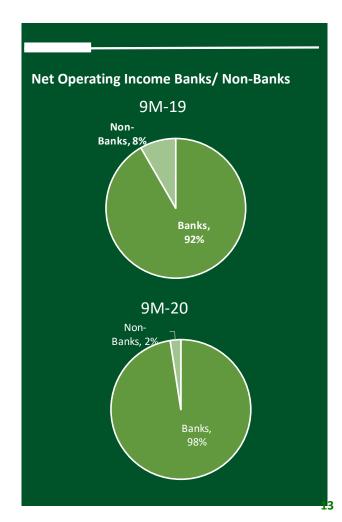




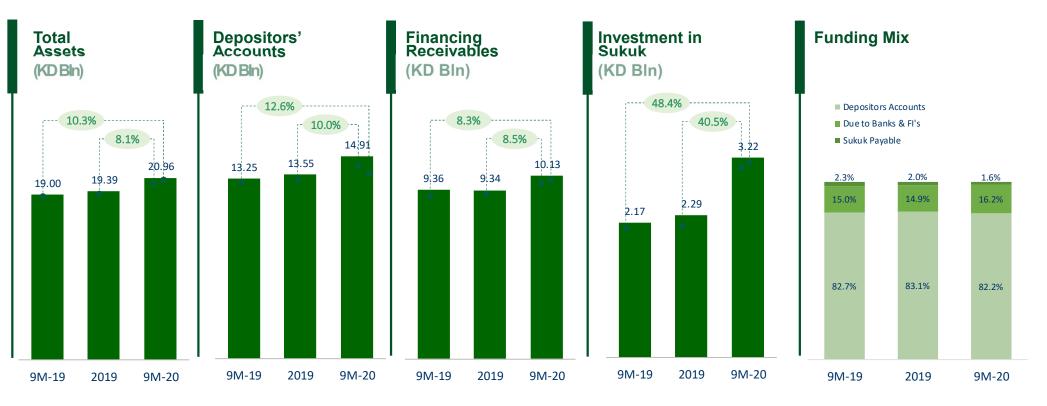


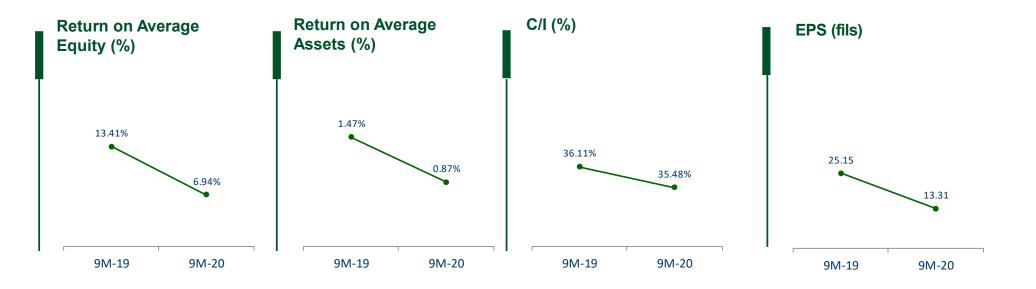








This is a General Document and should not be shared with unauthorized users.









Consolidated Financials

Consolidated Statement of Financial Position (KD million)	Sep-20	Dec-19
Cash and balances with banks and financial institutions	2,453	1,910
Due from Banks	3,283	3,783
Financing receivables	10,130	9,337
Investment in sukuk	3,220	2,292
Trading properties	103	108
Investments	180	195
Investment in associates and joint ventures	527	504
Investment properties	372	455
Other assets	437	547
Intangible assets and goodwill	31	31
Property and equipment	225	229
TOTAL ASSETS	20,961	19,391
Due to banks and financial institutions	2,940	2,427
Sukuk payables	289	320
Depositors' accounts	14,914	13,553
Other liabilities	778	848
TOTAL LIABILITIES	18,921	17,147
Share capital	767	698
Share premium	720	720
Treasury shares	(28)	(36)
Reserves	413	679
Reserves TOTAL EQUITY ATTRIBUTABLE TO THE SHAREHODERS OF THE BANK	413 1,873	679 2,060
TOTAL EQUITY ATTRIBUTABLE TO THE SHAREHODERS OF THE BANK	1,873	2,060

Consolidated Statement of Income (KD million)	Sep-20	Sep-19
Financing income	665	701
Financing cost and estimated distribution to depositors	215	306
Net finance income	450	396
Investmentincome	38	96
Fees and commission income	52	62
Net gain from foreign currencies	54	30
Other income	28	32
Non-Financing Income	172	220
Tota Operating Income	623	615
Staff costs	129	136
General and administrative expenses	61	56
Depreciation and amortization	32	30
Total Expenses	221	222
Net Operating Income	402	393
Provisions and impairment	246	145
Profit for the Period Before Taxation	156	248
Taxation	25	45
Non-controlling interests	30	12
Profit Attributable to Shareholders of the Bank	101.2	190.5

Consolidated Statement of Financial Position 2015 - 2019

Consolidated Statement of Financial Position (KD million)	2015	2016	2017	2018	2019
Cash and balances with banks	1,600	1,495	1,262	1,381	1,910
Due from Banks	3,194	2,877	2,982	3,444	3,783
Financing receivables	8,095	8,176	9,159	9,190	9,337
Investments in sukuk	807	1,100	1,429	1,563	2,292
Trading properties	214	186	161	148	108
Investments	508	357	304	285	195
Investment in associates and joint ventures	535	469	464	499	504
Investment properties	580	591	554	490	455
Other assets	469	549	465	544	547
Intangible assets and goodwill	48	39	39	31	31
Property and equipment	264	216	214	195	229
Leasehold rights	180	0	0	0	0
Assets classified as held for sale	0	445	324	0	0
TOTAL ASSETS	16,495	16,499	17,358	17,770	19,391
Due to banks and financial institutions	2,730	2,399	2,240	2,689	2,427
Sukuk payables	322	473	518	499	320
Depositors' accounts	10,756	10,717	11,597	11,780	13,553
Other liabilities	630	645	699	728	848
Liabilities directly associated with assets classified as held for sale	0	227	188	0	0
TOTAL LIABILITIES	14,439	14,461	15,242	15,696	17,147
Share capital	477	524	577	634	698
Share premium	720	720	720	720	720
Treasury shares	(50)	(49)	(45)	(44)	(36)
Reserves	632	615	620	584	679
TOTAL EQUITY ATTRIBUTABLE TO THE SHAREHOLDERS OF THE BANK	1,779	1,810	1,872	1,894	2,060
Non-controlling interests	276	228	244	180	183
TOTAL EQUITY	2,055	2,039	2,116	2,074	2,243
TOTAL LIABILITIES AND EQUITY	16,495	16,499	17,358	17,770	19,391

This is a General Document and should not be shared with unauthorized users.

Consolidated Statement of Income 2015 - 2019

Consolidated Statement of Income (KD million)	2015	2016	2017	2018	2019
Financing income	695	718	741	862	932
Financing cost and distribution to depositors	263	283	296	335	401
Net finance income	432	435	445	527	530
Investment income	108	79	107	63	130
Fees and commission income	79	89	97	87	79
Net gain from foreign currencies	25	23	17	30	34
Other income	59	34	48	39	41
Non-Financing Income	271	225	268	219	284
Total operating income	703	660	713	746	814
Staff costs	172	174	188	178	182
General and administrative expenses	81	84	83	81	79
Depreciation and amortisation	78	37	35	33	43
Total Expenses	330	295	305	292	304
Net Operating Income	372	365	408	454	510
Provisions and impairment	184	157	163	163	197
Gain / (Loss) for the year from discontinued operations	22	(22)	0	0	0
Profit Before Tax and Zakat	211	186	245	291	313
Taxation and Proposed Directors' fees	21	24	30	27	51
Non-controlling interests	44	(3)	30	36	11
Profit Attributable to Shareholders of the Bank	146	165	184	227	251

