الرئيس التنفيذي للمجموعة Group Chief Executive Officer

Date: 28 April 2022 Ref: 10 / 10 / **166** / 2022

To: Chief Executive Officer

Boursa Kuwait

Peace, Mercy and Blessings of Allah be upon you,

Subject: Disclosure of Material Information KFH: Analysts Conference Presentation Q (1/2022)

In reference to the above, and in line with Kuwait Finance House 'KFH' interest in adhering to Boursa Kuwait Role Book Article (7-8-1/3) regarding the Listed Companies Obligations (Analysts Conference), KFH would like to report the following:

- KFH has conducted the Analysts Conference for Q (1/2022) through live broadcasting on internet (Live Webcast) at 2 p.m. on Thursday 28 April 2022.
- There was no other material information had been discussed during the conference.
- KFH will disclose the Conference Minutes of Meeting within (3) working days after the conference.

Attached is the Investors Presentation Q (1/2022) for your reference. A copy of the same has been submitted to Capital Markets Authority.

Best Regards,

Abdulwahab Issa Al-Rushood Acting Group Chief Executive Office



بيت التمويل الكويتي Kuwait Finance House

> التاريخ: 28 إبريل 2022 الإشارة: 10 / 10 / 166 / 2022

السيد/ الرئيس التنفيذي المحترم بورصة الكويت السلام عليكم ورحمة الله وبركاته،

الموضوع: الإفصاح عن المعلومات الجوهرية بيتك: العرض التقديمي لمؤتمر المحللين الربع (2022/1)

بالإشارة إلى الموضوع أعلاه، وحرصاً من بيت التمويل الكويتي "بيتك" على الإلتزام بالمادة رقم (7-8-3/1) من كتاب قواعد البورصة بشأن إلتزامات الشركات المدرجة (الإفصاح عن مؤتمر المحللين)، يفيد بيتك بما يلي:

- عقد بيتك مؤتمر المحللين للربع (2022/1) عن طريق بث مباشر على شبكة الإنترنت وذلك في تمام الساعة 2 من بعد ظهر يوم الخميس المو افق 28 إبرىل 2022.
 - لم يتم تداول أي معلومات جوهرية أخرى خلال المؤتمر.
- سوف يقوم بيتك بالإفصاح لاحقاً عن محضر المؤتمر خلال
 (3) أيام عمل من تاريخ المؤتمر.

مرفق العرض التقديمي للمستثمرين للربع (2022/1)، هذا وتم تزويد السادة / هيئة أسواق المال بنسخة منه.

وتفضلوا بقبول فائق الإحترام،

عبد الوهاب عيسى الرشود الرئيس التنفيذي للمجموعة بالتكليف



28 April 2022

Kuwait Finance House (KFH)

Appendix (11)

Disclosure of Material Information Form

28 إبريل 2022

بيت التمويل الكويتي (بيتك)

ملحق رقم (11) نموذج الإفصاح عن المعلومات الجوهرية

KFH: Analysts Conference Presentation Q (1/2022) بيتك: العرض التقديمي لمؤتمر المحللين الربع (2022/1)

Disclosure of Material Information

Date	Listed Company				
28 April 2022	Kuwait Finance House (KFH				
Di	isclosure Title				
	isclosure Title Conference Presentation				

Material Information

- KFH has conducted the Analysts Conference for Q (1/2022) through live broadcasting on internet (Live Webcast) at 2 p.m. on Thursday 28 April 2022.
- There was no other material information had been discussed during the conference.
- KFH will disclose the Conference Minutes of Meeting within (3) working days after the conference.

Effect of the Material Information on the Company's Financial Position

Significant Effect on the financial position shall be mentioned if the material information can measure that effect, excluding the financial effect resulting from tenders or similar contracts.

If a Listed Company, which is a member of a Group, disclosed some material information related to it and has Significant Effect on other listed companies' which are members of the same Group, the other companies' disclosure obligations are limited to disclosing the information and the financial effect occurring to that company itself.

> بت، التمويل الكريمي Kuwait Finance Hous

الإفصاح عن المعلومات الجوهرية

اسم الشركة المدرجة	التاريخ
بيت التمويل الكويتي "بيتك"	28 إبريل 2022

عنوان الإفصاح

بيتك: العرض التقديمي لمؤتمر المحللين الربع (2022/1)


المعلومة الجوهرية

- عقد بيتك مؤتمر المحللين للربع (2022/1) عن طريق بث مباشر على شبكة الإنترنت وذلك في تمام الساعة 2 من بعد ظهر يوم الخميس المو افق 28 إبريل 2022.
 - لم يتم تداول أي معلومات جوهرية أخرى خلال المؤتمر.
- سوف يقوم بيتك بالإفصاح لاحقاً عن محضر المؤتمر خلال
 (3) أيام عمل من تاريخ المؤتمر.

أثر المعلومة الجوهرية على المركز المالي للشركة

يتم ذكر الأثر على المركز المالي في حال كانت المعلومة الجوهرية قابلة لقياس ذلك الأثر ، ويستثنى الأثر المالي الناتج عن المناقصات والممارسات وما يشيهها من عقود.

إذا قامت شركة مدرجة من ضمن مجموعة بالإفصاح عن معلومة جوهرية تخصها ولها انعكاس مؤثر على باقي الشركات المدرجة من ضمن المجموعة، فإن واجب الإفصاح على باقي الشركات المدرجة ذات العلاقة يقتصر على ذكر المعلومة والأثر المالي المترتب على تلك الشركة بعينها.



This is a General Document and should not be shared with unauthorized users.

© Kuwait Finance House, 2022



Disclaimer

IMPORTANT NOTICE

This presentation has been prepared by Kuwait Finance House and is subject to the applicable laws and regulations in the State of Kuwait. It is for information purposes only and it shall not be reproduced or redistributed to any other person without obtaining Kuwait Finance House's prior written consent. It does not and shall not constitute either an offer to purchase or buy or a solicitation to purposes of Kuwait Finance House. Neither this presentation nor anything contained herein shall form the basis of any contract, commitment or advice whatsoever. This Presentation must be read in conjunction with all other publicly available information. To the maximum extent permitted by law, Kuwait Finance House and its directors, employees, agents ,consultants, affiliates and subsidiaries expressly exclude all liability and responsibility for any loss or damage arising from the use of, or reliance on, the information contained in this presentation or the website whether or not caused by any negligent act or omission. Neither Kuwait Finance House nor any of its directors, employees, agents, consultants, affiliates, or subsidiaries warrant or represent the correctness, accurateness or completeness of the information provided herein. This document is not to be relied upon in any manner as legal, tax or investment advice. Each recipient hereof shall be responsible for conducting its own investigation and analysis of the information contained herein and shall familiarize and acquaint itself with, and adhere to, the applicable local legislations. Except where otherwise expressly indicated herein, this presentation contained herein are subject to change without notice. None of kuwait Finance House or achievements. The information and the opinions contained herein are subject to change without notice. None of sucrements available information to reflect information that subsequently becomes available or circumstances existing or changes occurring after the date hereof.

FORWARD-LOOKING STATEMENTS

• All statements included or incorporated by reference in this presentation, other than statements or characterizations of historical fact, are forward-looking statements. Such forward-looking statements are based on Kuwait Finance House's current expectations, predictions and estimates and are not guarantees of future performance, achievements or results. Forward-looking statements are subject to and involve risks and uncertainties and actual results, performance or achievements of Kuwait Finance House may differ materially or adversely from those expressed or implied in the forward-looking statements as a result of various factors. In addition, even if Kuwait Finance House's results of operations, financial condition and the development of the industry in which it operates are consistent with forward-looking statements contained herein, those results or developments may not be indicative of results or developments in subsequent periods. Kuwait Finance House does not undertake to update any forward-looking statements made herein. Past results are not indicative of future performance.

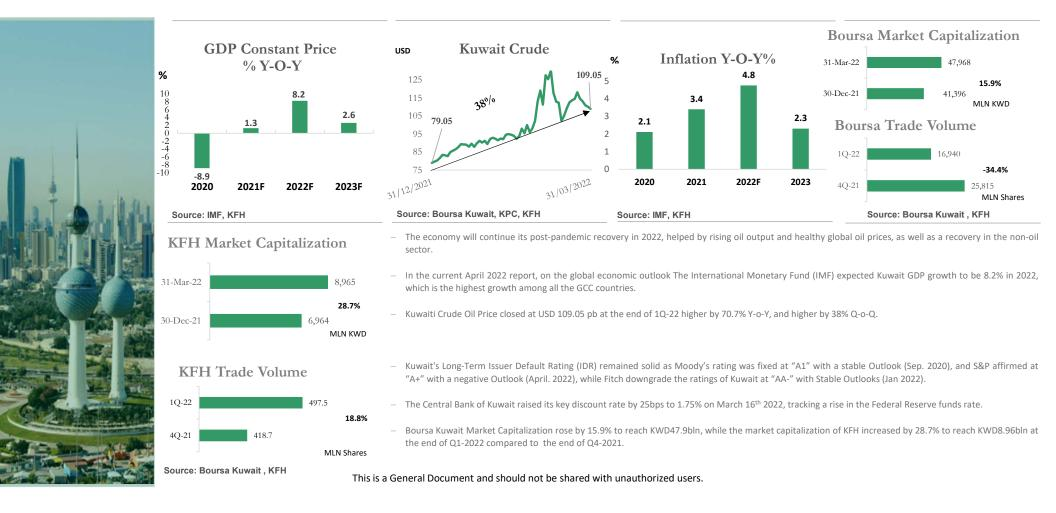
© Kuwait Finance House, 2022



Contents

1	Kuwait's Operating Environment
2	Overview of KFH
3	KFH Strategy
4	Q1-2022 Financial Highlights
5	Appendix

Economic Highlights



Overview of KFH's Awards & Ratings



FitchRatings

Long-Term Issuer Default Rating A Short-Term Issuer Default Rating F1

STABLE Outlook

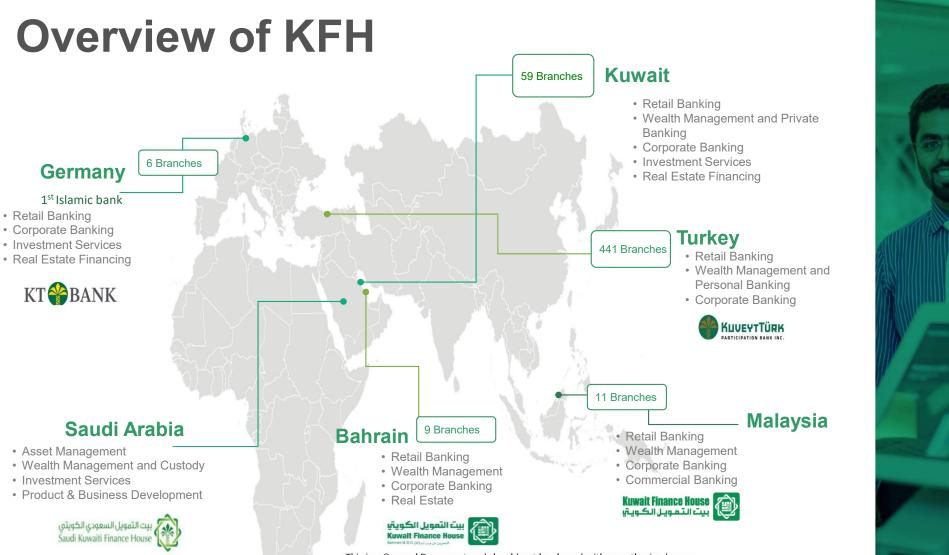
14 April 2022

Moody's

LT FC Bank Deposits Rating A2 ST FC Bank Deposits Rating P-1

STABLE Outlook

28 April 2022



This is a General Document and should not be shared with unauthorized users.

KFH Strengths

Robust Financial Performance	Leading Islamic Financial Institution	Strong Government Sponsorship	Professional Management Team	Strategic Distribution Channels	Effective Risk Management Framework
A consistent track record of profitability & dividend payment	Second largest Islamic Financial Institution globally in terms of asset base	48% ownership by various Kuwaiti Government authorities	Well-rounded human capital through meritocratic management structure	Diversified international operations	KFH continuously develops its risk management framework in light of development in the
Solid funding and liquidity profile	Operating history of more than 40 years	KFH operates mainly in Kuwait where the economy benefits from high level of	Significant improvement in the Management team for the diversified international operation	Presence in 6 countries giving access to Europe, Middle East and Asian markets	business, banking and market regulations
Consistently low NPF rates	Strong retail franchise	economic strength	Strong and stable Board	Extensive	Disciplined & risk adjusted approach to capital allocation
Improved cost to income ratio	Pioneer of Islamic products in Kuwait	Systemic important bank in Kuwait Large retail deposit and global flagship Islamic bank	of Directors, collectively bringing more than two hundred and fifty years of professional experience	accessibility option with a wide network of 526 branches and over 1,710 ATMs	Large and diversified portfolio
Solid profit margins and improved efficiency					Reduced non-core assets

KFH Strategy

KFH's main focus is on core banking business activities

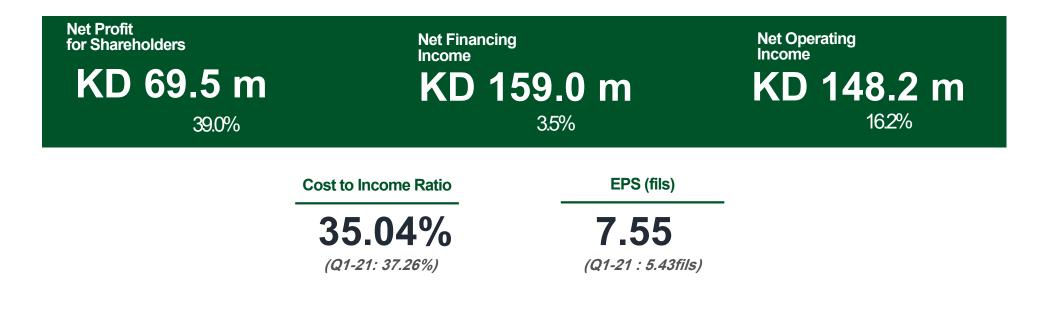




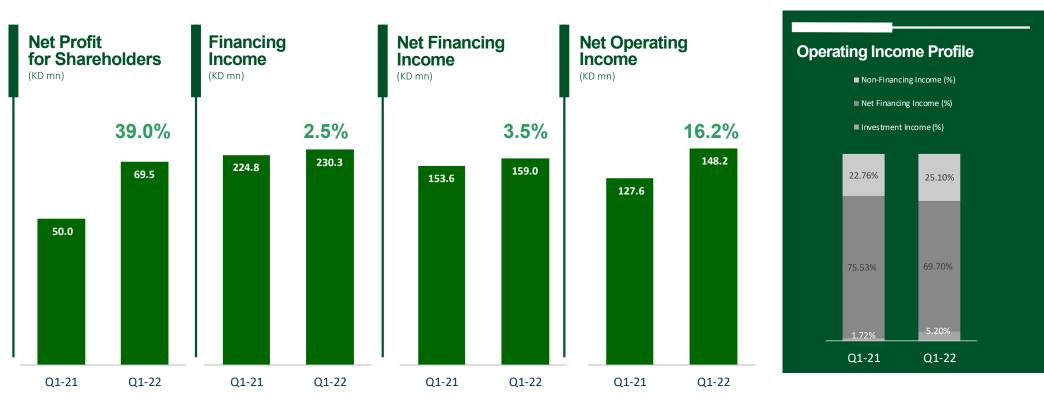
Contents

1	Kuwait's Operating Environment
2	Overview of KFH
3	KFH Strategy
4	Q1-2022 Financial Results
5	Appendix

Q1-2022 Financial Highlights



Q1-2022 Operating Performance



Q1-2022 Operating Performance

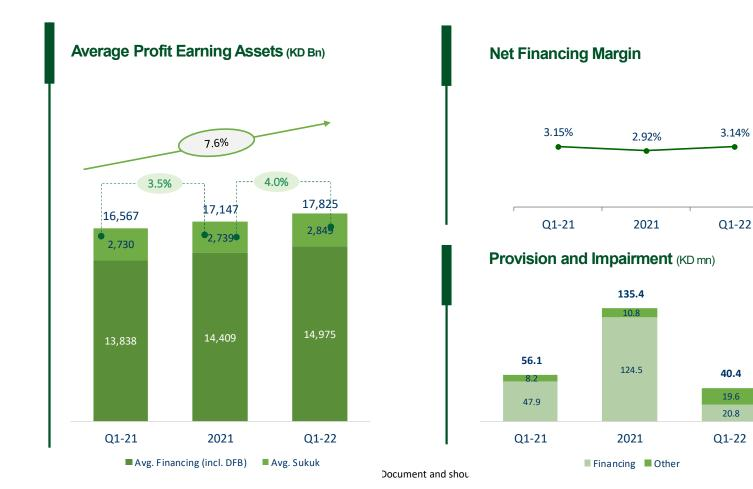


This is a General Document and should not be shared with unauthorized users.

12

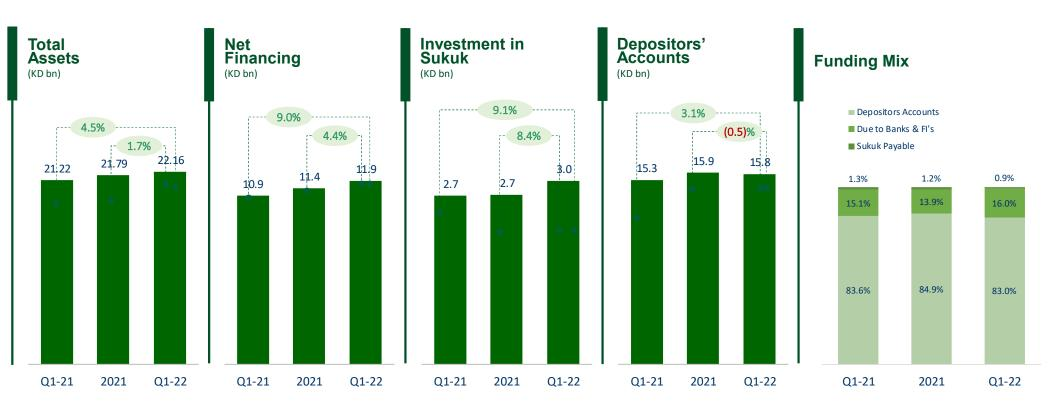
Q1-22, 35.04%

Q1-2022 Operating Performance



13

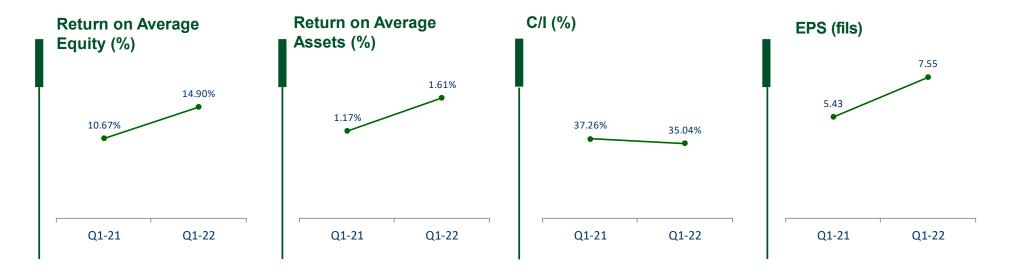
Q1-2022 Operating Performance




This is a General Document and should not be shared with unauthorized users.

14

Q1-2022 Operating Performance





Appendix

Consolidated Financial Statements Q1-21 Vs. Q1-22

Consolidated Statement of Financial Position (KD million)	Mar-22	Mar-21
Cash and balances with banks and financial institutions	1,990	3,014
Due from Banks	3,394	2,694
Financing receivables	11,852	10,870
Investment in sukuk	2,964	2,717
Trading properties	96	102
Investments	232	207
Investment in associates and joint ventures	481	498
Investment properties	300	352
Other assets	627	510
Intangible assets and goodwill	32	33
Property and equipment	196	221
TOTAL ASSETS	22,164	21,218
Due to banks and financial institutions	3,048	2,771
Sukuk payables	180	241
Depositors' accounts	15,789	15,309
Other liabilities	917	871
TOTAL LIABILITIES	19,933	19,193
Share capital	929	844
Share premium	720	720
Treasuryshares	(28)	(28)
Reserves	232	329
TOTAL EQUITY ATTRIBUTABLE TO THE SHAREHODERS OF THE BANK	1,853	1,866
Perpetual Tier 1 Sukuk	228	0
Non-controlling interests	150	160
TOTAL EQUITY	2,230	2,025
TOTAL LIABILITIES AND EQUITY	22,164	21,218

Consolidated Statement of Income (KD million)	Mar-22	Mar-21
Financing income	230	225
Financing cost and estimated distribution to depositors	71	71
Net finance income	159	154
Investment income	12	3
Fees and commission income	18	18
Net gain from foreign currencies	34	19
Other income	5	9
Non-Financing Income	69	50
Tota Operating Income	228	203
Staff costs	51	47
General and administrative expenses	20	18
Depreciation and amortization	9	11
Total Expenses	80	76
Net Operating Income	148	128
Provisions and impairment	40	56
Profit for the Period Before Taxation	108	71
Taxation and Proposed Directors' fees	21	10
Non-controlling interests	18	11
Profit Attributable to Shareholders of the Bank	70	50

Consolidated Statement of Financial Position 2016 - 2021

Consolidated Statement of Financial Position (KD million)	2016	2017	2018	2019	2020	2021
Cash and balances with banks	1,495	1,262	1,381	1,910	2,491	2,325
Due from Banks	2,877	2,982	3,444	3,646	3,365	3,350
Financing receivables	8,176	9,159	9,190	9,474	10,748	11,355
Investments in sukuk	1,100	1,429	1,563	2,292	2,742	2,735
Trading properties	186	161	148	108	102	96
Investments	357	304	285	195	192	219
Investment in associates and joint ventures	469	464	499	504	521	492
nvestment properties	591	554	490	455	351	325
Other assets	549	465	544	547	728	654
Intangible assets and goodwill	39	39	31	31	32	32
Property and equipment	216	214	195	229	230	204
Assets classified as held for sale	445	324	0	0	0	0
TOTAL ASSETS	16,499	17,358	17,770	19,391	21,502	21,788
Due to banks and financial institutions	2,399	2,240	2,689	2,427	2,954	2,595
Sukuk payables	473	518	499	320	315	217
Depositors' accounts	10,717	11,597	11,780	13,553	15,317	15,867
Other liabilities	645	699	728	848	814	803
Liabilities directly associated with assets classified as held for sale	227	188	0	0	0	0
TOTAL LIABILITIES	14,461	15,242	15,696	17,147	19,401	19,481
Share capital	524	577	634	698	767	844
Share premium	720	720	720	720	720	720
Treasury shares	(49)	(45)	(44)	(36)	(28)	(28)
Reserves	615	620	584	679	476	395
TOTAL EQUITY ATTRIBUTABLE TO THE SHAREHOLDERS OF THE BANK	1,810	1,872	1,894	2,060	1,936	1,932
Perpetual Tier 1 Sukuk	0	0	0	0	0	227
Non-controlling interests	228	244	180	183	165	149
TOTAL EQUITY	2,039	2,116	2,074	2,243	2,101	2,307
TOTAL LIABILITIES AND EQUITY	16,499	17,358	17,770	19,391	21,502	21,788

Consolidated Statement of Income 2016 - 2021

Consolidated Statement of Income (KD million)	2016	2017	2018	2019	2020	2021
Financing income	718	741	862	932	893	871
Financing cost and distribution to depositors	283	296	335	401	279	286
Net finance income	435	445	527	530	614	586
Investment income	79	107	63	130	-6	16
Fees and commission income	89	97	87	79	73	72
Net gain from foreign currencies	23	17	30	34	70	89
Other income	34	48	39	41	45	48
Non-Financing Income	225	268	219	284	182	225
Total operating income	660	713	746	814	796	811
Staff costs	174	188	178	182	172	184
General and administrative expenses	84	83	81	79	81	82
Depreciation and amortisation	37	35	33	43	43	42
Total Expenses	295	305	292	304	296	308
Net Operating Income	365	408	454	510	500	503
Provisions and impairment	157	163	163	197	284	135
Loss for the year from discontinued operations	22	0	0	0	0	0
Profit Before Tax and Zakat	186	245	291	313	216	368
Taxation and Proposed Directors' fees	24	30	27	51	31	58
Non-controlling interests	(3)	30	36	11	36	67
Profit Attributable to Shareholders of the Bank	165	184	227	251	149	243

