



### Disclaimer

#### IMPORTANT NOTICE

• This presentation has been prepared by Kuwait Finance House and is subject to the applicable laws and regulations in the State of Kuwait. It is for information purposes only and it shall not be reproduced or redistributed to any other person without obtaining Kuwait Finance House's prior written consent. It does not and shall not constitute either an offer to purchase or buy or a solicitation to purchase or buy or an offer to sell or exchange or a solicitation to sell or exchange any securities of Kuwait Finance House. Neither this presentation nor anything contained herein shall form the basis of any contract, commitment or advice whatsoever. This Presentation must be read in conjunction with all other publicly available information. To the maximum extent permitted by law, Kuwait Finance House and its directors, employees, agents ,consultants, affiliates and subsidiaries expressly exclude all liability and responsibility for any loss or damage arising from the use of, or reliance on, the information contained in this presentation or the website whether or not caused by any negligent act or omission. Neither Kuwait Finance House nor any of its directors, employees, agents, consultants, affiliates, or subsidiaries warrant or represent the correctness, accurateness or completeness of the information provided herein. This document is not to be relied upon in any manner as legal, tax or investment advice. Each recipient hereof shall be responsible for conducting its own investigation and analysis of the information contained herein and shall familiarize and acquaint itself with, and adhere to, the applicable local legislations. Except where otherwise expressly indicated herein, this presentation contains time-sensitive information which is based on currently available information to Kuwait Finance House as of the date stated or, if no date is stated, as of the date of this preparation and accordingly does not guarantee specific future results, performances or achievements. The information and the opinions contain

#### FORWARD-LOOKING STATEMENTS

• All statements included or incorporated by reference in this presentation, other than statements or characterizations of historical fact, are forward-looking statements. Such forward-looking statements are based on Kuwait Finance House's current expectations, predictions and estimates and are not guarantees of future performance, achievements or results. Forward-looking statements are subject to and involve risks and uncertainties and actual results, performance or achievements of Kuwait Finance House may differ materially or adversely from those expressed or implied in the forward-looking statements as a result of various factors. In addition, even if Kuwait Finance House's results of operations, financial condition and the development of the industry in which it operates are consistent with forward-looking statements contained herein, those results or developments may not be indicative of results or developments in subsequent periods. Kuwait Finance House does not undertake to update any forward-looking statements made herein. Past results are not indicative of future performance.






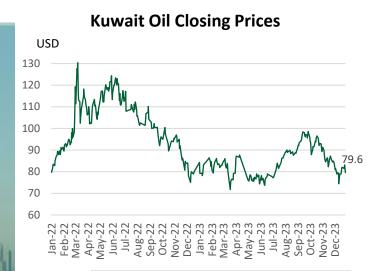
### **Contents**

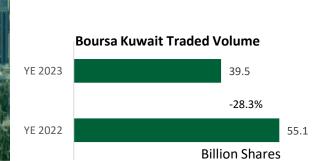
1	Kuwait's Operating Environment	nt
---	--------------------------------	----

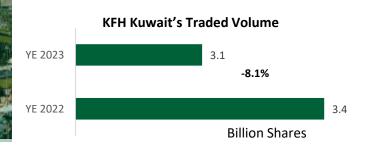
- Overview of KFH
- 3 KFH Strategy
- 4 **FY-23** Financial Results
- 5 Appendix

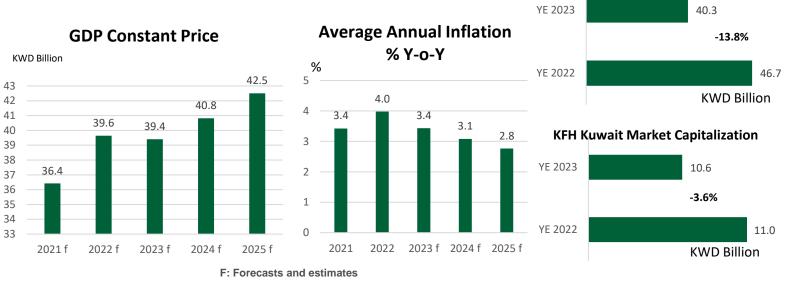


### Kuwait's Economic Highlights









- According to the most recent International Monetary Fund (IMF) forecast issued in October 2023, Kuwait's GDP "constant price" is estimated to reach KWD 39.4 billion in 2023 and to raise to KWD 40.8 billion in 2024.
- Kuwait's average annual inflation rate in 2023 is forecasted to decline to 3.4%.
- Kuwait's crude oil price stood at USD 79.6 PB at the end of 2023, slightly decreased by 0.72 % compared to the end of 2022.
- Kuwait's credit rating is A+ with a stable outlook, according to Standard & Poor's. Kuwait's credit rating was last established at A1, with a stable outlook, by Moody's. Kuwait's credit rating was recently published by Fitch at AA- with a stable outlook.
- Central Bank of Kuwait (CBK) raised the discount rate by 75 basis points from 3.50% to 4.25% in 2023.
- KWD 40.3 billion the Market Capitalization of Boursa Kuwait as of the end of 2023, dropped by 13.8% compared to the end of 2022. While KFH's Market Capitalization reached KWD 10.6 billion as of the end of 2023, dropped by 3.6% compared to the end of 2022.
- 39.5 billion shares Boursa Kuwait traded volume during 2023, dropped by 28.3% compared 2022. While KFH's traded volume reached 3.1 billion shares during 2023, declined by 8.1% compared to 2022.

Source: Boursa Kuwait, KPC,IMF, KFH

**Boursa Market Capitalization** 

### Overview of KFH's Awards & Ratings

**Kuwait** 

Regional

Global



#### **Fitch**Ratings

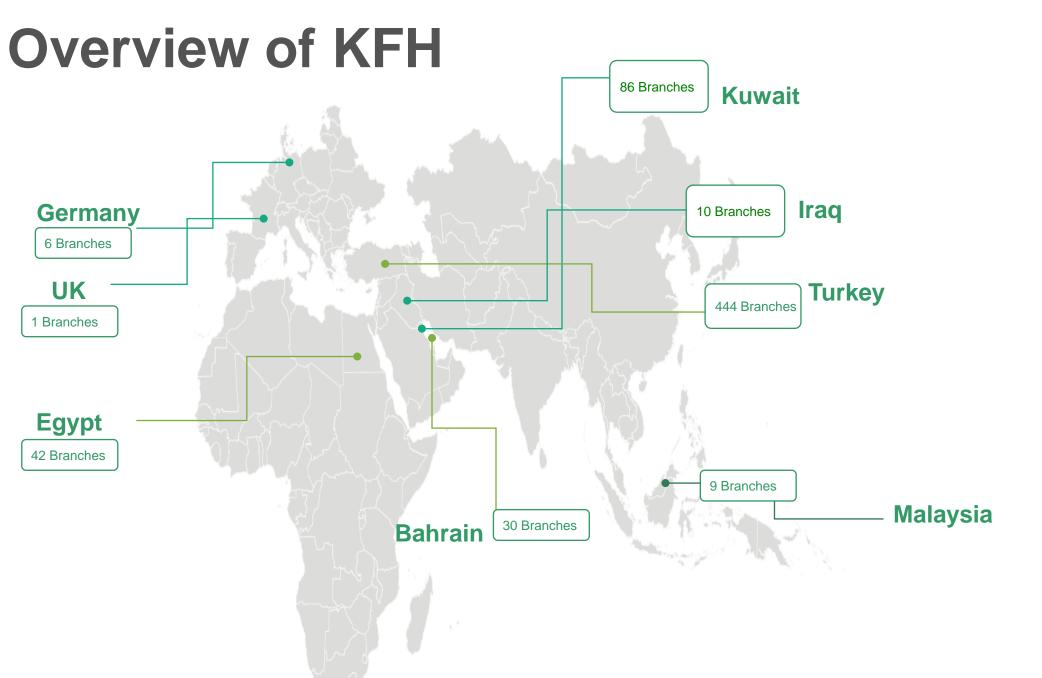
Long-Term Issuer Default Rating A
Short-Term Issuer Default Rating F1
STABLE Outlook

Fitch's Rating Action 5 February 2024

### Moody's

LT FC Bank Deposits Rating A2
ST FC Bank Deposits Rating P-1
STABLE Outlook

Moody's update 31 Jan 2024



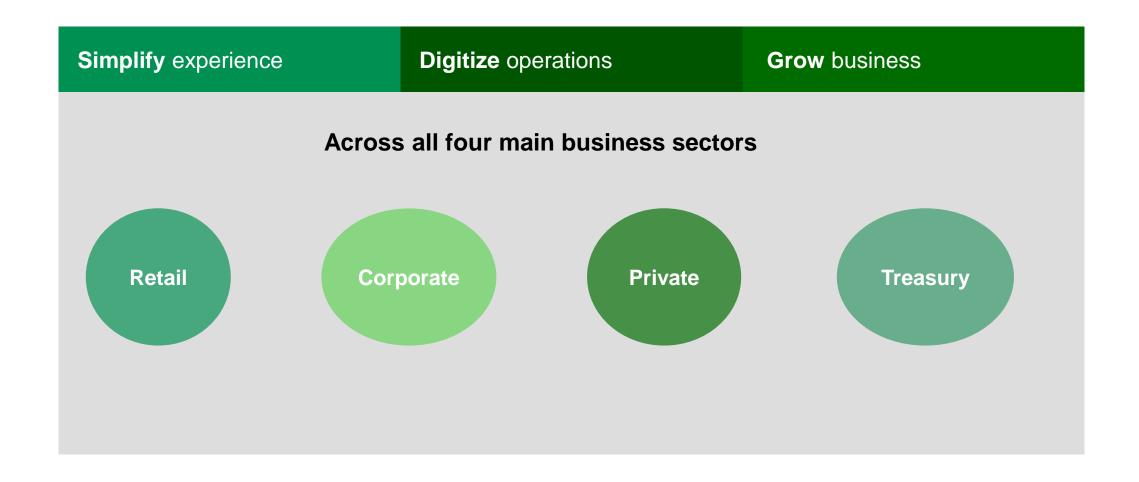


## **KFH Strengths**

Robust Financial Performance	Leading Islamic Financial Institution	Strong Government Sponsorship	<b>Professional</b> Management Team	Strategic Distribution Channels	Effective Risk Management Framework
A consistent track record of profitability & dividend payment	Second largest Islamic Financial Institution globally in terms of asset base	38.4% ownership by various Kuwaiti Government authorities	Well-rounded human capital through meritocratic management structure	Diversified international operations	KFH continuously develops its risk management framework in light of development in the
Solid funding and liquidity profile	Operating history of more than 40 years	KFH operates mainly in Kuwait where the economy benefits	Significant improvement in the Management team for the diversified	Presence in 8 countries giving access to Europe, Middle East and	business, banking and market regulations
Consistently low NPF rates	Strong retail franchise	from high level of economic strength	international operation	Asian markets	Disciplined & risk adjusted approach to
Improved cost to income ratio  Solid profit margins	Pioneer of Islamic products in Kuwait	Systemic important bank in Kuwait Large retail deposit and global flagship Islamic bank	Strong and stable Board of Directors, collectively bringing more than two hundred and fifty years of professional experience	Extensive accessibility option with a wide network of 628 branches and over 2,223 ATMs	capital allocation  Large and diversified portfolio
and improved efficiency					Reduced non-core assets

### **KFH Strategy**

KFH's main focus is on core banking business activities






### **Contents**

1	Kuwait's	Operating	Environment
---	----------	-----------	-------------

- 2 Overview of KFH
- 3 KFH Strategy
- 4 FY-23 Financial Results
- 5 Appendix



# FY-23 Financial Highlights

Net Profit for Shareholders

KD 584.5 m

63.4%

Net Financing Income

KD 965.9 m

20.7%

Net Operating Income

KD 945.4 m

30.7%

**Cost to Income Ratio** 

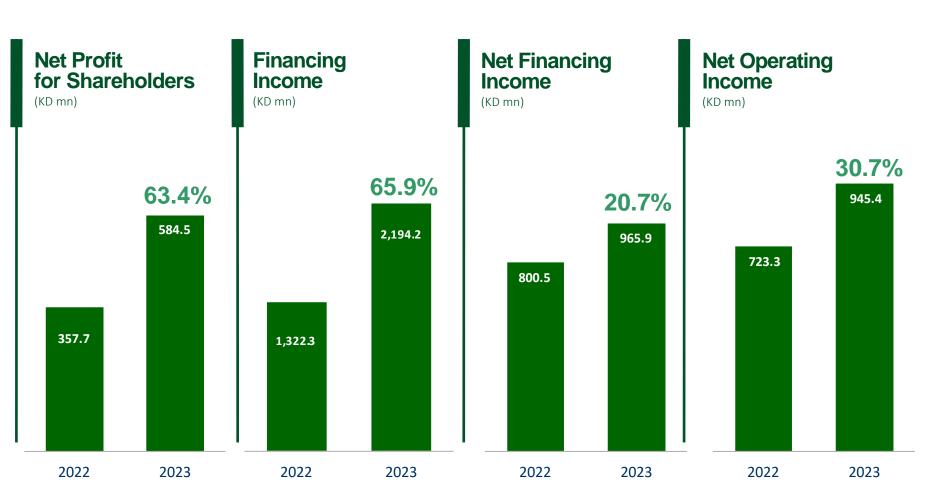
35.28%

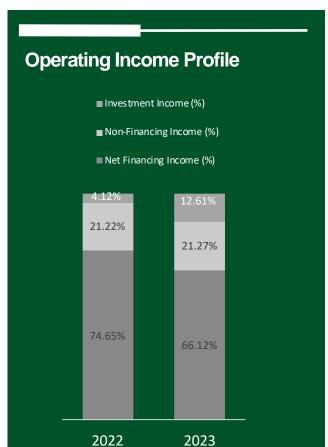
(2022: 32.55%)

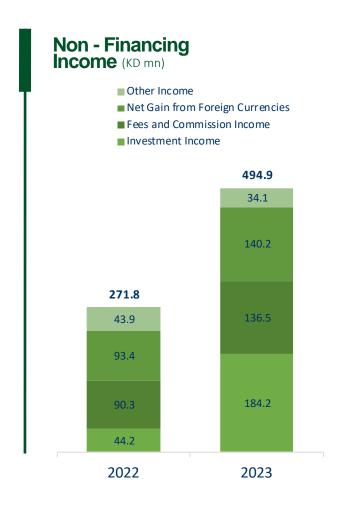
EPS (fils)

38.49

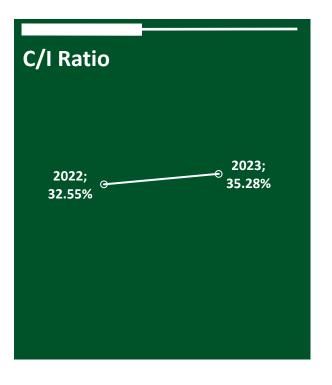
(2022 : 29.71fils)

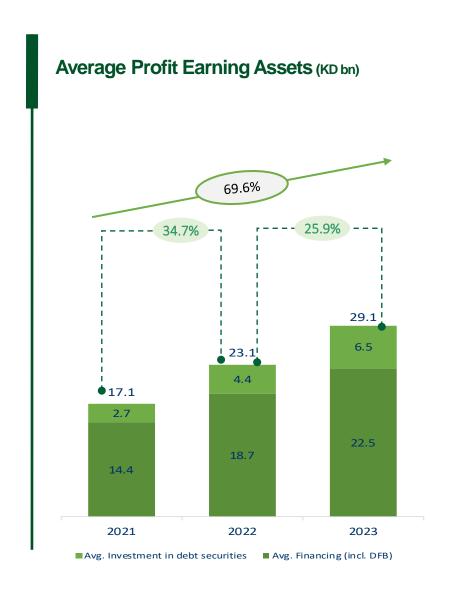


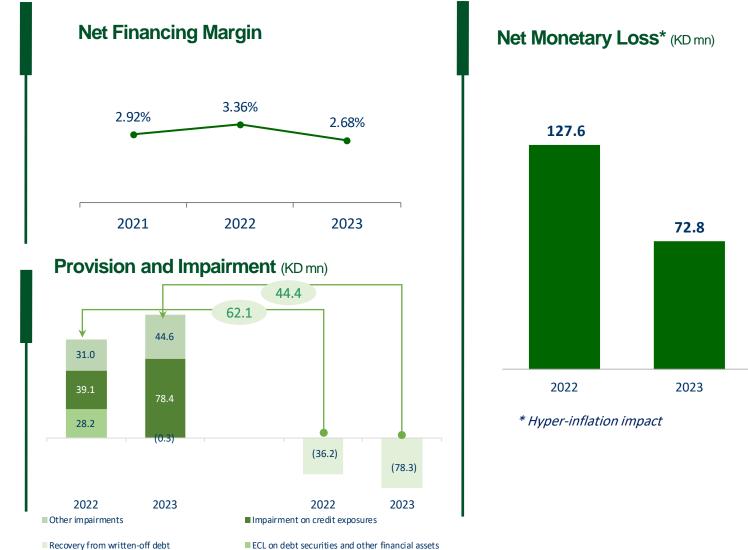


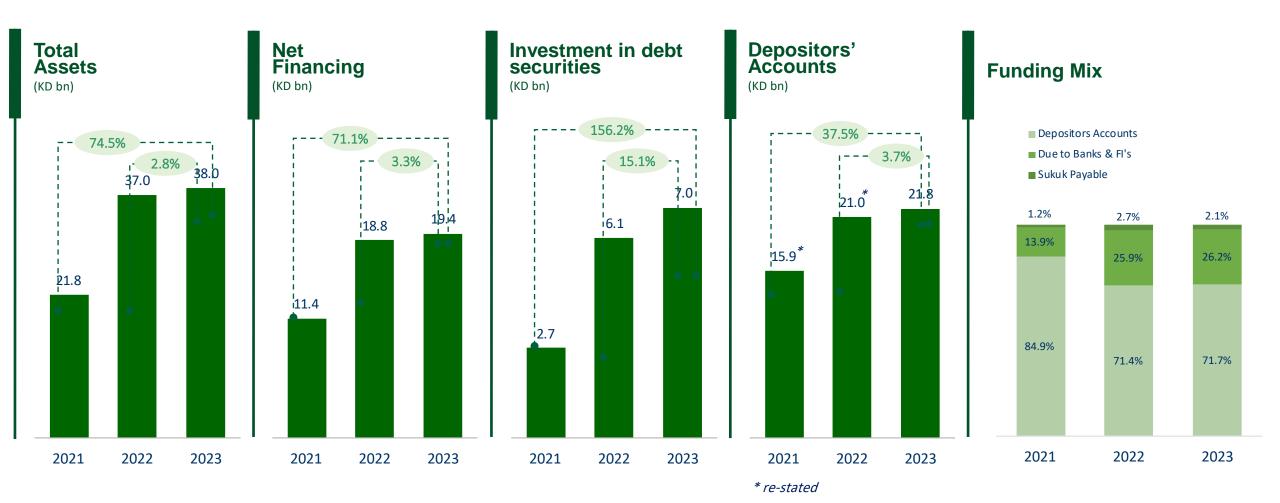




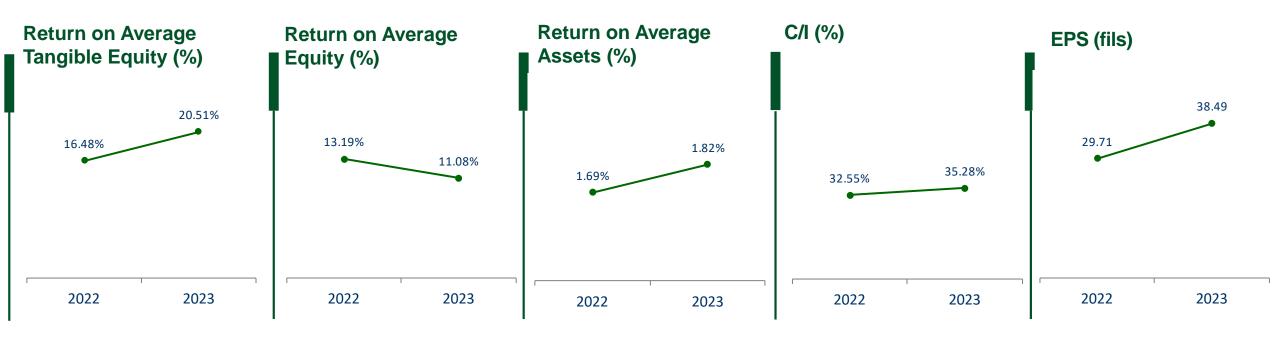








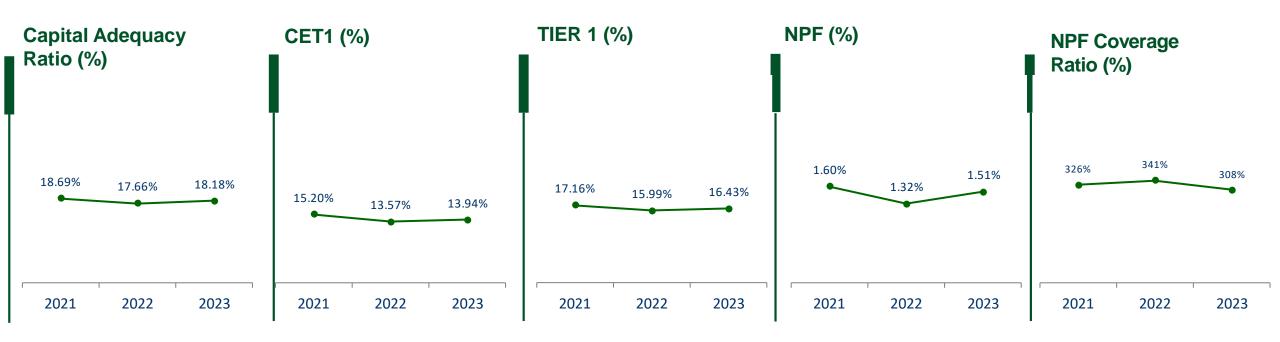
### FY-23 Key Financial Ratios







# FY-23 Capital & Asset Quality Ratios



#### **Consolidated Financial Statements 2023 Vs. 2022**

Consolidated Statement of Financial Position (KD million)	Dec-23	Dec-22
Cash and balances with banks and financial institutions	3,612	3,156
Due from Banks	2,971	3,870
Financing receivables	19,425	18,801
Investments in debt securities	7,006	6,085
Trading properties	105	95
Investments	310	247
Investment in associates and joint ventures	543	520
Investment properties	377	400
Other assets	903	999
Goodwill and Intangible assets	2,398	2,463
Property and equipment	359	335
TOTAL ASSETS	38,010	36,969
Due to banks	4,777	4,937
Due to financial institutions	3,207	2,696
Sukuk payables and term financing	636	784
Depositors' accounts	21,813	21,030
Other liabilities	1,414	1,235
TOTAL LIABILITIES	31,847	30,683
Share capital	1,476	1,342
Share premium	3,612	3,612
Treasuryshares	(113)	(42)
Reserves	341	446
TOTAL EQUITY ATTRIBUTABLE TO THE SHAREHODERS OF THE BANK	5,316	5,358
Perpetual Tier 1 Capital Securities and Sukuks	502	502
Non-controlling interests	345	427
TOTAL EQUITY	6,163	6,286
TOTAL LIABILITIES AND EQUITY	38,010	36,969

Consolidated Statement of Income (KD million)	Dec-23	Dec-22
Financing income	2,194	1,322
Financing cost and distribution to depositors	1,228	522
Net finance income	966	801
Investment income	184	44
Fees and commission income	136	90
Net gain from foreign currencies	140	93
Other operating income	34	44
Non-Financing Income	495	272
Tota Operating Income	1,461	1,072
Staff costs	287	209
General and administrative expenses	150	95
Depreciation and amortization	79	45
Total Expenses	515	349
Net Operating Income	945	723
Provisions and impairment	44	62
Net Monetary Loss	73	128
Profit for the Period Before Taxation	828	534
Taxation and Proposed Directors' fees	153	99
Non-controlling interests	91	77
Profit Attributable to Shareholders of the Bank	585	358

#### **Consolidated Statement of Financial Position 2019 - 2023**

Consolidated Statement of Financial Position (KD million)	2019	2020	2021	2022	2023
Cash and balances with banks and financial institutions	1,910	2,491	2,325	3,156	3,612
Due from Banks	3,646	3,365	3,350	3,870	2,971
Financing receivables	9,474	10,748	11,355	18,801	19,425
Investments in debt securities	2,292	2,742	2,735	6,085	7,006
Trading properties	108	102	96	95	105
Investments	195	192	219	247	310
Investment in associates and joint ventures	504	521	492	520	543
Investment properties	455	351	325	400	377
Other assets	547	728	654	999	903
Goodwill and Intangible assets	31	32	32	2,463	2,398
Property and equipment	229	230	204	335	359
TOTAL ASSETS	19,391	21,502	21,788	36,969	38,010
Due to banks & Financial Institutions	3,303	4,215	3,424	7,633	7,984
Sukuk payables and term financing	320	315	217	784	636
Depositors' accounts	12,676	14,056	15,038	21,030	21,813
Other liabilities	848	814	803	1,235	1,414
TOTAL LIABILITIES	17,147	19,401	19,481	30,683	31,847
Share capital	698	767	844	1,342	1,476
Share premium	720	720	720	3,612	3,612
Treasuryshares	(36)	(28)	(28)	(42)	(113)
Reserves	679	476	395	446	341
TOTAL EQUITY ATTRIBUTABLE TO THE SHAREHOLDERS OF THE BANK	2,060	1,936	1,932	5,358	5,316
Perpetual Tier 1 Capital Securities and Sukuks	0	0	227	502	502
Non-controlling interests	183	165	149	427	345
TOTAL EQUITY	2,243	2,101	2,307	6,286	6,163
TOTAL LIABILITIES AND EQUITY	19,391	21,502	21,788	36,969	38,010

#### **Consolidated Statement of Income 2019 - 2023**

Consolidated Statement of Income (KD million)	2019	2020	2021	2022	2023
Financing income	932	893	871	1,322	2,194
Financing cost and distribution to depositors	401	279	286	522	1,228
Net finance income	530	614	586	801	966
Investment income	130	-6	16	44	184
Fees and commission income	79	73	72	90	136
Net gain from foreign currencies	34	70	89	93	140
Other income	41	45	48	44	34
Non-Financing Income	284	181	225	272	495
Total operating income	814	796	811	1,072	1,461
Staff costs	182	172	184	209	287
General and administrative expenses	79	81	82	95	150
Depreciation and amortisation	43	43	42	45	79
Total Expenses	304	296	308	349	515
Net Operating Income	510	500	503	723	945
Provisions and impairment	197	284	135	62	44
Net Monetary Loss	0	0	0	128	73
Profit Before Tax and Zakat	313	215	368	534	828
Taxation and Proposed Directors' fees	51	31	58	99	153
Non-controlling interests	11	36	67	77	91
Profit Attributable to Shareholders of the Bank	251	148	243	358	585

